

ITEM-13.3 FINANCIAL REPORT FOR NOVEMBER 2023

REPORT DETAIL

Report Author: Finance Manager

Department: Community & Corporate Services

EXECUTIVE SUMMARY

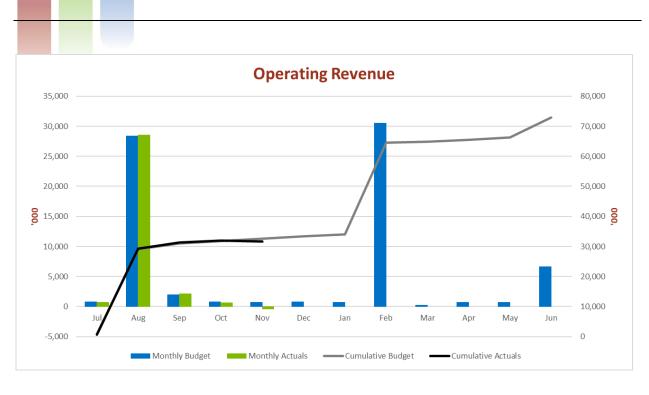
This report provides a review of Council's financial performance against the adopted budget year to date.

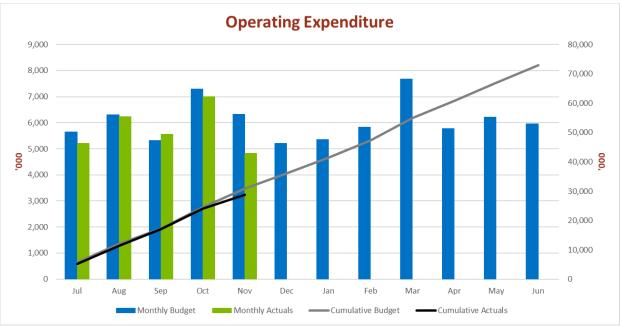
Financial results at a glance:



Variances may exist due to rounding.

Financial Statements at a Glance						
\$'000	Annual Budget	Budget YTD	Actual YTD	% Variance YTD	\$ Variance YTD	
Total operating revenue	72,927,864	32,583,579	31,604,627	-3.00%	-978,951	
Total operating expenses	72,926,801	30,900,164	28,816,460	-6.74%	-2,083,703	
Operating position (Deficit)	1,063	1,683,415	2,788,167	65.63%	1,104,752	
Capital revenue	18,756,207	2,436,750	2,121,848	-12.92%	-314,902	
Capital expenses	235,172	187,500	-185,040	-198.69%	-372,540	
Net result	18,522,098	3,932,665	5,095,055	29.56%	1,162,390	





OFFICER'S RECOMMENDATION

"That Council receive and note the Financial Report for November 2023."

BACKGROUND

This financial report presents the position as 30th November 2023. This report is prepared on an accrual basis and presents the actuals against the budget adopted on the 29th June 2023.





Statement of Comprehensive Income

Period Ending 30 November 2023

	Annual		YTD		
	Budget	Budget	Actual	% Variance	\$ Variance
Revenue					
Recurrent Revenue					
Rates Levies & Charges	57,738,076	28,545,560	27,011,997	-5.37%	-1,533,563
Fees & Charges	3,297,095	1,375,040	1,329,758	-3.29%	-45,282
Rental Income	870,000	362,500	474,194	30.81%	111,694
Interest & Investment Revenue	1,625,000	677,083	1,320,602	95.04%	643,519
Sales Revenue	2,999,402	1,182,731	1,139,381	-3.67%	-43,350
Other Income	104,595	84,415	42,814	-49.28%	-41,601
Operational Grants Subsidies Contributions and Donations	6,293,696	356,250	285,883	-19.75%	-70,367
DRFA Operating Grant	0	0	0	n/m	0
	72,927,864	32,583,579	31,604,627	-3.00%	-978,951
Capital Revenue					
Capital Grants Subsidies Contributions and Donations	18,756,207	2,436,750	2,121,848	-12.92%	-314,902
DRFA Capital Grant	0	0	0	n/m	0
Total Revenue	91,684,071	35,020,329	33,726,476	-3.69%	-1,293,853
Expenses					
Recurrent Expenses					
Employee Benefits	27,763,733	11,497,716	10,985,113	-4.46%	-512,603
Materials & Services	24,829,544	10,971,076	9,343,040		-1,628,036
DRFA Operational Expense	0	0	0		
Finance Cost	595,804	174,282	170,683		-3,599
Depreciation & Amortisation	19,737,720	8,257,090	8,317,624	1	60,534
	72,926,801	30,900,164	28,816,460		-2,083,703
Capital Expenses	•				
Capital Expenses	235,172	187,500	-185,040	-198.69%	-372,540
	235,172	187,500	-185,040	-198.69%	-372,540
Total Expenses	73,161,973	31,087,664	28,631,421	-7.90%	-2,456,243
Operating Position (Deficit)	1,063	1,683,415	2,788,167	65.63%	1,104,752
Net Result	18,522,098	3,932,665	5,095,055	29.56%	1,162,390

Statement Commentary:

Both operating revenue and expenditure are on target.

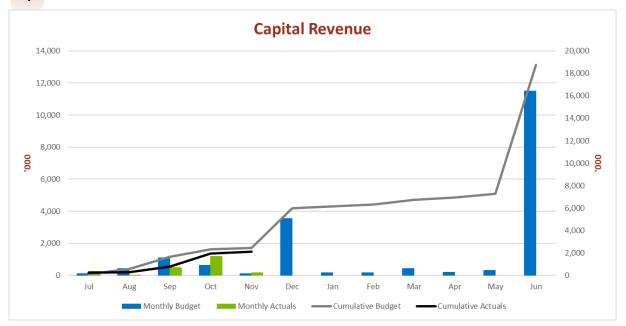
Capital Summary

\$'000	Annual Budget	Budget YTD	Actual YTD	% Variance YTD	\$ Variance YTD
Capital Revenue	18,756,207	2,436,750	2,121,848	-12.92%	-314,902
Capital Expenditure	46,343,300	15,778,135	12,202,246	-22.66%	-3,575,889

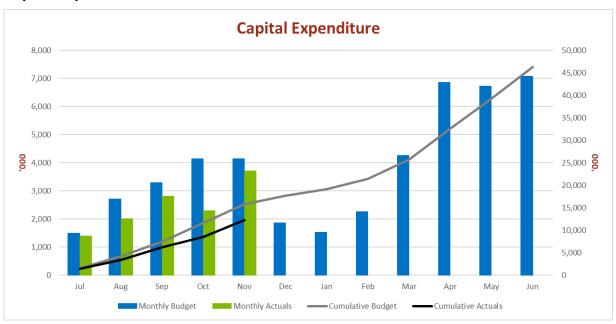
Capital projects for the year have commenced and tender applications are underway. As projects continue this variance is expected to reduce.



Capital Revenue



Capital Expenditure





Investment Portfolio

Council's investment of surplus funds is governed by state legislation and Council's Investment Policy. Council's cash balances change from month to month, with cash balances immediately following the payment date of rate notices usually being higher than any other time of the year.

	\$'000
Total Cash and Cash equivalents	61,711
Four Months Revenue	22,719
Four Months Expenditure (Note 1)	16,279
Constrained Cash (Note 2)	2,368
Developer Contributions	17,259
Remaining Cash on Hand	48,524

Note 1: Queensland Treasury Corporation (QTC) requires Council to hold minimum cash of four months expenditure for prudential management purposes. For TRC, this is approximately \$16.3M for the next four months.

Note 2: Represents grant funds that are received in advance of project completion. These funds are constrained for specific projects.

Loan Borrowings

- ➤ The borrowings balance as at 30th of November total \$4.8M.
- > This total loan balance equates to approximately \$370 per rateable property.

Sale of Land

Following a review of council owned land, it has been identified that some parcels are surplus to community needs, therefore could be sold. The land sales completed year to date has resulted in the following:



Council properties sold in the 2023/24 financial year are:

No properties have been sold as at 30th November 2023

Rates and Charges

Outstanding rates as at 30th of November total \$3M. The first rate run for 2023/24 year was issued on August 28th with a due date of 28th September 2023.

Charge Type	Issued	Issued	Issued	Issued	Total
	August	2023	2022	2021& prior	(\$'000)
	2023	(\$'000)	(\$'000)	(\$'000)	
	(\$'000)				
Rates and	\$1,554	\$606	\$565	\$431	\$3,156
Charges					

Sundry Debtors

Total outstanding sundry debtors as at 30th of November 2023 are \$609K of which \$135K is current.

Charge Type	Current	30 Days	60 Days	90 Days	Total
	(\$'000)	(\$'000)	(\$'000)	(\$'000)	(\$'000)
Sundry Debtors	\$135	\$71	\$8	\$395	\$609



		2021/22	2023/24 Year to Date –
	Target	Actual	November 2023
	0 -		
Operating Surplus Ratio	10%	6.49%	8.82%

Calculated by the net result divided by the total operating revenue (Excludes capital items)

This indicator shows the extent to which revenues raised cover operational expenses only or are available for capital funding or other purposes.

This ratio is best reviewed on an annual basis for the complete financial year result. Council's primary revenue is generated twice per year which will greatly fluctuate monthly results.

		2021/22	2023/24 Year to Date - November
	Target	Actual	2023
Asset Sustainability Ratio	> 90%	68.75%	64.88%

Calculated by capital renewal expenditure divided by depreciation expense.

An approximation of the extent to which the infrastructure assets managed are being replaced as these reach the end of their useful lives.

This ratio is best reviewed over a long term such as 5 - 10 years with a goal of > 90% over this period as renewal works need to be factored in with all capital requirements. Some years there may be a focus on delivering new projects while others may focus on rehabilitation or renewal.

		2021/22	2022/23 Year to Date - November
	Target	Actual	2023
Net Financial Liabilities			
Ratio	< 60%	-55.75%	-129.30%

Calculated by total liabilities less current assets divided by total operating revenue. (Excluding capital items)

This is an indicator of the extent to which the net financial liabilities can be serviced by its operating revenue.

Like the operating surplus ration, this ratio is best reviewed on an annual basis for the complete financial year result. Council's primary revenue is generated twice per year which will greatly fluctuates monthly results.



Paid Full Time Equivalent and Head Count

	Pay Period Ending 22/10/2023				Pay I	Period Ending	19/11/2023	
	Full Time		Full Time		Full Time		Full Time	
	Equivalent	Full Time	Equivalent		Equivalent	Full Time	Equivalent	
	Ordinary	Equivalent	Total	Head	Ordinary	Equivalent	Total	Head
	Hours	Overtime	Hours	Count	Hours	Overtime	Hours	Count
Indoor	147.27	1.99	149.26	180	144.78	2.62	147.40	182
Outdoor	121.6	8.07	129.67	118	118.12	11.12	129.24	122
Total	268.87	10.06	278.93	298	262.90	13.74	276.64	304

Paid full time equivalent can differ from approved establishment and head count for a number of reasons including:

- Flexible working arrangements
- Leave without pay
- Point in time vacancies
- Position full time equivalent versus headcount
- Paid full time equivalent is based on actual hours worked

Outdoor figures include stream A (generally administrative / indoor) award employees whose core role is to supervise outdoor employees. This excludes managers.

The above does not include councillors as they are elected members, not employees.


Procurement

Closed Tenders

TENDER #	TENDER TITLE	CLOSING DATE
T-TRC2023-19	Provision of Management Services Lakeside Caravan Park	26/11/2023
T-TRC2023-15	Yungaburra Raw Water Intake Replacement	15/11/2023
T-TRC2023-13	Malanda Integrated Water Supply	13/11/2023

Expressions of Interests

Nil Nov 2023



Closed Sealed Quotations

SEALED QUOTES	QUOTATION TITLE	CLOSING DATE
QTRC2023-11	Hemmings Lane Realignment Design Consultant	28/11/2023

Current and/or Closing Tenders

TENDER #	TENDER TITLE	CLOSING DATE
T-TRC2023-18	Lease and Operation of Malanda Falls Caravan Park - Private Tender	28/12/2023

Current and/or Closing Sealed Quotations

QUOTE #	TENDER TITLE	CLOSING DATE
QTRC2023-11	Hemmings Lane Realignment Design Consultant	28/11/2023

Register of awarded Contracts for October 2023 > \$200k

Contract #	Awarded To	Description	Approved
		Priors Creek Development -	
T-TRC2023-12	Northern Civil Earthworks Pty Ltd	Stage 1A Construction	24/11/2023

Emergency Purchases

Nil Nov 2023

Sole Supplier Additions

Nil Nov 2023

Variation to Contract and Arrangements

For the month of August 2023, the variations to contracts and arrangements that are:

- Greater than 20% of the original contract value and have a value greater than \$5,000; or
- Are valued at more than \$10,000; or
- Have an accumulated value greater than \$50,000.

Nil Nov 2023



Purchase Card Review

In support of efficient procurement activities, the use of purchase cards continues to be monitored. Purchase cards support quick payment to suppliers which supports local businesses and enables efficient work practices. Purchase cards have been removed where not required and the allocation of cards is monitored.

	Oct 2023	Nov 2023
No. of Purchase Cards	96	95

LINK TO CORPORATE PLAN

Our Organisation

- Model leadership and good governance
- Collaborate and build partnerships to plan and deliver quality services
- Grow a high performance culture that delivers excellent outcomes and financial sustainability

LEGAL IMPLICATIONS (STATUTORY BASIS, LEGAL RISKS)

In accordance with Section 204(1) of the *Local Government Regulation 2012*, a financial report summarising the progress of Council's actual performance against budgeted performance is to be provided to Council on a monthly basis.

POLICY IMPLICATIONS

Information has been provided to achieve compliance with Council's Procurement and Investment Policies.

FINANCIAL & RESOURCE IMPLICATIONS

Capital

Nil

Operating

Nil

Is the expenditure noted above included in the budget?

N/A



N/A

RISK / SUSTAINABILITY ASSESSMENT

Monthly financial reporting informs Council and the community of the progress that has been made in relation to the budget and allows for timely corrective action if required.

IMPLEMENTATION/COMMUNICATION

Matters arising from this report that require further communication will be addressed through existing communication channels.

CHANGE MANAGEMENT

N/A

CONSULTATION

Internal

Finance Team

External

Nil

ATTACHMENTS FOR OFFICER'S RECOMMENDATION.

- 1. Balance Sheet
- 2. Investment Portfolio
- 3. Local Spend via purchase orders

Date Prepared: 07/12/2023



Attachment 1 - Statement of Financial Position



Statement of Financial Position

Period Ending 30 November 2023

Assets - Current

Cash & Cash Equivalents Investments Trade & Other Receivables - Current Inventories Contract Balances

Assets - Non Current

Trade and Other Receivables - Non Current Property Plant & Equipment Intangibles Assets

Total Assets

Liabilities - Current

Trade & Other Payables Borrowings - Current Provisions - Current Other Liabilities - Current

Liabilities - Non Current

Borrowings - Non Current Provisions - Non Current Other Liabilities - Non Current

Total Liabilities

NET COMMUNITY ASSETS

COMMUNITY EQUITY

Retained surplus/(deficiency) Asset Revaluation Reserve

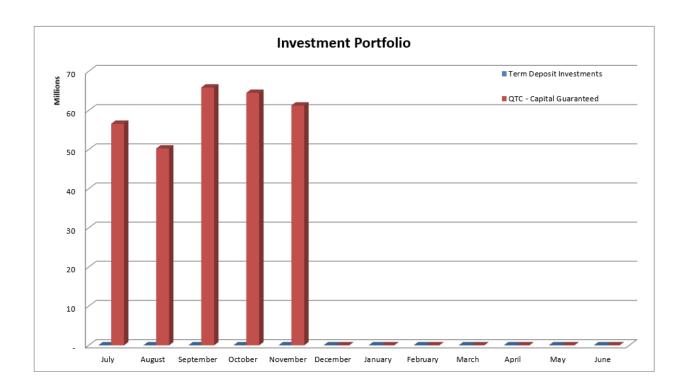
TOTAL COMMUNITY EQUITY


Current Year	Previous Full
YTD 2023/2024	Financial Year
	2022/2023
62,300,817	62,434,413
0	0
6,127,137	6,915,774
1,352,693	1,270,668
286,014	156,013
70,066,662	70,776,868
_	_
0	0
725,047,707	721,465,423
106,809	131,266
725,154,516	721,596,689
795,221,178	792,373,557
755,221,176	752,575,557
9,899,778	12,089,508
503,966	394,806
1,781,868	1,767,237
944,766	944,766
13,130,378	15,196,317
4,360,469	4,430,885
8,725,647	8,740,193
2,984,336	2,984,336
16,070,452	16,155,415
29,200,830	31,351,732
29,200,630	31,331,732
766 020 249	761 021 025
766,020,348	761,021,825
99,141,494 666,878,854 766,020,348	
99,141,494	94,037,510
666,878,854	666,984,315
, , - 2	,,- -
766,020,348	761,021,825
766,020,348	761,021,825



ATTACHMENT 2

Investment Portfolio – November 2023



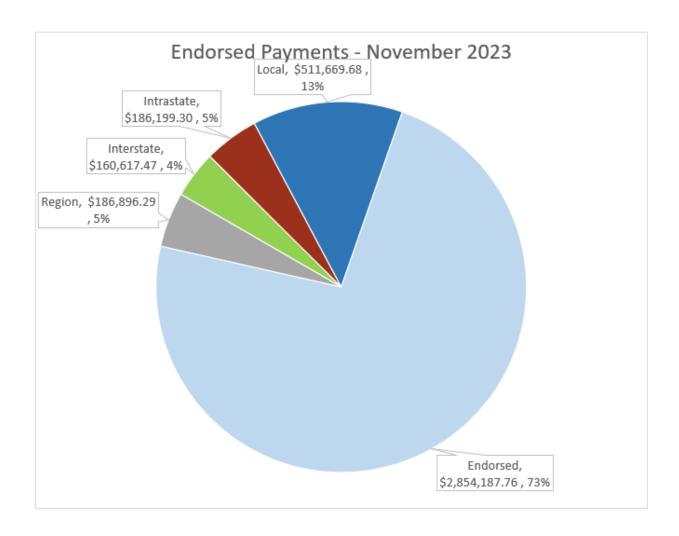


ATTACHMENT 3

Local Spend via purchase order - Nov 2023

Please note the following chart demonstrates funds spent locally via purchase order. This report excludes payments made by purchase cards and payments for utilities such as electricity and telecommunications.

From February 2023, the following pie chart includes procurement of council endorsed contracts which includes both local and non-local suppliers.



The following table details purchase orders raised to date that have not engaged local suppliers.

Orders raised for "Non-Local" Suppliers 01-Nov-2023 to 30-Nov-2023

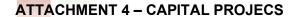
Order Date	Supplier Name	Description	Amount (GST Inc)	Order Comments
1/11/2023	Ireland's of Cairns	front steering link arm	475.71	Local supply outside time frame required.
1/11/2023	CQB Services PTY LTD Previously Tableland Earthmoving & Raw	250t Gabion Rock	9,255.00	Kidners don't have required size available. Wongabel Quarries where engaged to supply Gabion Rock and upon delivery was discovered to exceed size ordered, material wasn't acceptable
1/11/2023	Traffic Services Pty Ltd	Traffic Control	12,018.75	, , , , , ,
1/11/2023	Wormald Australia PTY LTD	A2 Building - Fire Service	198.00	Wormald is currently engaged for our fire services and maintenance until Dec 2024
1/11/2023	Dahlsens Building Centres P/L T/A Cairns Hardware	Smart level 1.2m and bag	697.90	Not available locally
2/11/2023	Paperstream Australia	2x Toilet Roll Holders	566.50	Not available locally
3/11/2023	Wormald Australia PTY LTD	Tolga Depot - Fire Service	198.00	Wormald is currently engaged for our fire services and maintenance until Dec 2024
3/11/2023	O'Brien Electrical Mareeba	Ath Lib - Auto door repairs	1,093.50	No local contractors located for auto door services
6/11/2023	Cairns Regional Council	Monthly STP LAB Analysis	3,987.24	Closest NATA accredited LAB to TRC
6/11/2023	CT Management Group	Service Review	15,555.00	Local Buy applies to this purchase order
6/11/2023	Thorburn Family Trust (Thorburn Australia Engineering Consul	Monthly PLC Backups	5,518.22	Thorburn - Biannual PLC health check and PLC backups - No local provider of this type of specialised item
6/11/2023	PLD Holdings T/A Professional Pump Services & Irrigation	Grundfos DDA dosing pumps	14,685.00	Has local Shop front in TRC Boundary line
6/11/2023	Traffic Services Pty Ltd	Traffic Control for Boom Slashing	37,065.00	Pre-qualified Supplier - Traffic Management

7/11/2023	JJ's Waste & Recycling	Yungaburra	5,200.00	Nov/Dec transport regulated waste - only supplier able to carry regulated waste
7/11/2023	Resource Hub Consulting Pty Ltd	Remote Admin - Waste Levy Regulations	5,500.00	No local consultant with experience in Waste Levy and QWDS compliance auditing or the Mandalay Technologies systems used to manage waste transaction reporting at Atherton TS gatehouse.
7/11/2023	Pacific Fasteners & Hydraulic's Pty Ltd	CREAM U. V. (PRO BLOC) 125ML (SS125) TW	620.10	Not available locally
7/11/2023	JCG Logistics Pty Ltd	Drainage works	3,960.00	Local supplier not available
7/11/2023	R & J Batteries Pty Ltd	#313 supply battery	232.23	Has local Shop front in TRC Boundary line
7/11/2023	Wormald Australia PTY LTD	Her Hall - Fire alarm repair	500.00	Wormald is currently engaged for our fire services and maintenance until Dec 2024
7/11/2023	Preston Law	Malanda Integrated water supply	1,320.00	No local provider of this type of specialised work - Has Local Buy arrangement
7/11/2023	Cadia Group Pty Ltd	Tar patches for reflective markings	1,001.00	Tar patches for reflective markings. No local providers
8/11/2023	Artcraft Pty Ltd	Sign WILD RIVER 1350W x 550H	262.65	Not available locally Main Roads Compliant
8/11/2023	Airfirst Air Conditioning & Electrical	A1 Building - Aircon chem cleans	660.00	Airfirst are engaged for our air conditioning services
8/11/2023	Airfirst Air Conditioning & Electrical	Rav Depot Lunchroom - Aircon repair	676.00	Airfirst are engaged for our air conditioning services
8/11/2023	Airfirst Air Conditioning & Electrical	Mal Falls CP - Aircon clean	594.00	Airfirst are engaged for our air conditioning services
8/11/2023	Airfirst Air Conditioning & Electrical	Tolga Depot - Aircon clean	264.00	Airfirst are engaged for our air conditioning services
8/11/2023	Future Ag Queensland	May the Cane prosper by Pene Greet & Avis-Ann Ballard	27.50	No local Supplier
8/11/2023	Cairns Regional Council	Bulk data extraction	216.21	Closest NATA accredited LAB to TRC
8/11/2023	Timber Restoration Systems P/L	Nymbool Rd Br decay stop supply & instal	42,214.70	Local Buy applies to this purchase order
8/11/2023	Artcraft Pty Ltd	ENDROADWORK AS1742.3ALUM	5,521.03	Not available locally. Main Roads Compliant
8/11/2023	Peak Services	Peak Services - Authorised Persons	2,156.00	No local provider of this type of specialised work

9/11/2023	Cairns Regional Council	Laboratory Analysis Services	668.75	Closest NATA accredited LAB to TRC
9/11/2023	Wormald Australia PTY LTD	Ath Vic - Fire Service	198.00	Wormald is currently engaged for our fire services and maintenance until Dec 2024
9/11/2023	Wormald Australia PTY LTD	Tolga Judo - Fire Service	198.00	Wormald is currently engaged for our fire services and maintenance until Dec 2024
9/11/2023	Wormald Australia PTY LTD	Tolga Lapidary - Fire Service	198.00	Wormald is currently engaged for our fire services and maintenance until Dec 2024
9/11/2023	Wormald Australia PTY LTD	A1 Building - Fire Service	198.00	Wormald is currently engaged for our fire services and maintenance until Dec 2024
9/11/2023	Wormald Australia PTY LTD	Old Post Office - Fire Service	198.00	Wormald is currently engaged for our fire services and maintenance until Dec 2024
9/11/2023	Wormald Australia PTY LTD	JCU Accomm - Fire Service	198.00	Wormald is currently engaged for our fire services and maintenance until Dec 2024
13/11/2023	Holcim (Australia) Pty Ltd	Carson Rd culvert headwalls	5,262.38	No local provider of this type of specialised work
13/11/2023	MacDonnells Law	Legal Proceedings	30,000.00	No local provider of this type of specialised work
13/11/2023	JAS Oceania Pty Ltd	W/shop cons, 8 beacons, terminals	1,034.06	No known local can supply quantity required.
14/11/2023	Resource Hub Consulting Pty Ltd	Deliver Compl Notice/Matter of Concerns	32,395.00	Specialised Service provided by supplier
14/11/2023	PLD Holdings T/A Professional Pump Services & Irrigation	Install pressure pumps	5,456.00	Has local Shop front in TRC Boundary line
14/11/2023	Wilmot Harvey Pty Ltd	AVIC- Tea Towels for resale	573.54	They are very popular tea towels with iconic Tablelands animals. They can't be purchased locally.
15/11/2023	Bigsplash Playgrounds Pty Ltd	Slide Parts	440.00	No local provider
16/11/2023	CQB Services PTY LTD Previously Tableland Earthmoving & Raw	2.5 Quincan gravel-PEI Rd, Topaz	15,478.65	Has local Shop front in TRC Boundary line
16/11/2023	Shepherd Services Pty Ltd	review tender contract doc gravel reshee	5,907.00	Supplier on Local Buy
17/11/2023	PLD Holdings T/A Professional Pump Services & Irrigation	Bush Reducing Hex 110x80	143.00	Has local Shop front in TRC Boundary line
17/11/2023	CT Management Group	Service Review	28,050.00	Local Buy applies to this purchase order
17/11/2023	Wormald Australia PTY LTD	Mt Garnet Library - install smoke alarms	2,500.00	Wormald is currently engaged for our fire services

20/11/2023	Eva Welsh T/A Eva Books	AVIC&YVIC - Books for resale	695.00	These children's books are very popular and are not made by any local publishers or printers.
20/11/2023	Murray Views P/L	AVIC- post cards for resale	540.00	There is no local supplier for these particular postcards.
20/11/2023	Murray Views P/L	AVIC- Original Iron patches for resale	550.00	There is no local supplier for these original designed iron on patches.
20/11/2023	Ireland's of Cairns	Cab mounts rear, Driver side seat	355.23	Local supplier not supplying in timeframe required.
20/11/2023	Maximum Pest Management	Old Post Office Gallery - pests	500.00	Has local Shop front in TRC Boundary line
20/11/2023	Wurth Australia Pty Ltd	W/shop consumables, rtv, brakeleen	841.14	Local rep. No known local can supply quantity required
20/11/2023	Iplex Pipelines Australia Pty Ltd	Mundey Rd upgrade	5,051.31	specialised item
21/11/2023	Traffic Services Pty Ltd	Traffic control - Railway Lane	1,800.00	Pre-qualified Supplier - Traffic Management
21/11/2023	Roberts & Morrow Technology	Checkpoint Firewall Subscription	9,702.00	Unable to be purchased locally
21/11/2023	Pioneer North Qld P/L	Road Materials	57,535.50	On Local Buy arrangement
21/11/2023	Trinity Fire Services Pty Ltd	Heavy Duty Fire Extinguisher bags	660.00	no local supplier
22/11/2023	Cairns Regional Council	Ecoli sampling	647.19	Closest NATA accredited LAB to TRC
22/11/2023	isubscribe Pty Ltd	6 x magazine subs renewal Malanda Libr	2,941.52	Local suppliers cannot supply the range, volume and quality.
22/11/2023	Bigsplash Playgrounds Pty Ltd	Tunnel Slide Part	3,096.50	No local provider
22/11/2023	Broomsfast Lincoln	BROOM BASS	240.00	No local supplier
22/11/2023	Dell Australia P/L	OptiPlex Tower Computer	15,782.80	Product not available locally
23/11/2023	CQB Services PTY LTD Previously Tableland Earthmoving & Raw	2.5 Quincan gravel	1,000.00	Has local Shop front in TRC Boundary line
23/11/2023	CQB Services PTY LTD Previously Tableland Earthmoving & Raw	2.5 Quincan gravel	4,000.00	Has local Shop front in TRC Boundary line
23/11/2023	Airfirst Air Conditioning & Electrical	A1 Building - Air con maintenance	500.00	Airfirst are engaged for our air conditioning services
24/11/2023	Artcraft Pty Ltd	WHITE TRIANGLE MARKER RPM- TRIANG	2,846.10	Not available locally. Main Roads Compliant
24/11/2023	Health At Work	Healthy Mind & Body Hub Subscription	7,480.00	12 month subscription inclusive of poster series. No local suppliers available.

24/11/2023	TEG Consulting Engineers Pty Ltd	Structural assessments and designs	9,515.00	No local provider of this type of specialised work
27/11/2023	Airfirst Air Conditioning & Electrical	Ath Gallery - Aircon Repair	500.00	Airfirst are engaged for our air conditioning services
27/11/2023	Preston Law	Yungaburra Raw Water Intake Contract	3,300.00	No local provider of this type of specialised work
27/11/2023	Preston Law	Legal Matters	20,000.00	On Local Buy arrangement
27/11/2023	Dell Australia P/L	Dell Latitude Laptops	7,607.60	Product not available locally
27/11/2023	RPQ Spray Seal Pty Ltd	Seal design evaluation Brooks Rd widenin	1,650.00	No local provider of this type of specialised work
28/11/2023	Studio John Fish	Presentation of 3D model to Council	3,300.00	Presentation of 3D model for Priors Creek public art -No local provider of this type of specialised work
28/11/2023	Grillex Pty Ltd	Grillex Metro 2M Table Setting	1,871.10	No local supplier could get item
28/11/2023	Officeworks Superstores P/L	Sit Stand Desk	474.00	Recommended by Occupational Therapist's report - could not order locally
29/11/2023	Objective Leader Pty Ltd	Objective Leader Capability Program	2,750.00	No local supplier
29/11/2023	Tailored Marine Solutions	Inspect Res Mt Garnet	8,880.00	This is a specialised service, unable to obtain other quotes and required on short notice due to nature of leaks and dry weather in Mt Garnet Area.
29/11/2023	Chubb Fire & Security Pty Ltd	Security Monitoring Services	5,927.33	Contracted services
30/11/2023	Total Management and Training	Health & Safety Representative	935.00	No Local Provider
30/11/2023	QLD Corrective Services (Lotus Glen)	MFCP- Laundry	5,500.00	Non-Local supplier engaged due to inability to source a local supplier of commercial laundering services within TRC region. Lotus Glen operate from Walkamin.
30/11/2023	Wormald Australia PTY LTD	Mt Garnet SES - Fire Service	265.10	Wormald is currently engaged for our fire services
30/11/2023	Wormald Australia PTY LTD	Rav Judo Hall - Fire Service	170.50	Wormald is currently engaged for our fire services
30/11/2023	Wormald Australia PTY LTD	Rav RSL - Fire Service	196.90	Wormald is currently engaged for our fire services
30/11/2023	Traffic Services Pty Ltd	Traffic Control	9,615.00	Pre-qualified Supplier - Traffic Management
30/11/2023	Traffic Services Pty Ltd	Traffic Control	7,820.00	Pre-qualified Supplier - Traffic Management
30/11/2023	Tableland Fertilizer	Hasten 20L	300.17	Local Supplier
30/11/2023	Dell Australia P/L	Dell Laptops	7,471.20	Product not available locally
30/11/2023	AMS Ecoproducts Pty Ltd	Dog Waste Bag Dispensers	500.31	Not available locally



Capital Projects - Summary

Period Ending 30th November 2023

				% Complete			YTD		
Group	Total Projects	Projects at risk	Projects Complete	(Projects Funding Complete vs Total Projects)		Annual Budget	Budget	Actual	% Actual vs Budget
Office of the Chief Executive Officer									
Chief Executive Officer	1			0%	979,647	2,472,200	246,000	284,479	116%
Emergency Management	0			0%					0%
	1			0%	979,647	2,472,200	246,000	284,479	116%
Community & Corporate Services Services									
Community & Corporate Services Services	3			0%	367,000	262,000	66,000	57,048	86%
Systems & Information	3		4	133%		125,000	60,000	53,039	88%
	3		4	100%		125,000	60,000	53,039	88%
Infrastructure & Planning									
Road Services	33	3	4	12%	5,620,094	15,667,800	7,389,950	4,568,301	62%
Council Road Flood Damage	1								
StrategicAssets	28	13	5	18%		3,933,000	1,030,000	1,212,938	118%
Water, Waste & Wastewater Management	2			0%		280,000	30,000	21,477	72%
Water Services	25		1	4%	2,643,660	20,563,400	6,218,265	5,185,011	83%
Wastewater Services	8					1,955,000	510,420	166,953	33%
Waste Services	4				55,750	1,084,900	227,500	653,000	287%
	101	16	10	10%	8,319,504	43,484,100	15,406,135	11,807,680	77%
TOTAL	105	16	14	13%	9,666,151	46,343,300	15,778,135	12,202,246	77%



Capital Projects

as at 30th of November 2023

Project Code	Project Description	Health	% Complete	Original Budget	YTD Budget	YTD Actual	%YTD Actual / YTD Budge	
C000100	LIB Library Resources - SLG	Achievable	15	142,000	56,000	53,460		95%
C000130	PCT Priors Creek Main Project	Achievable	5	2,472,200	246,000	284,479		116%
C000158	TSM Regional Entry Signs	Achievable	45	110,000	10,000	3,588		36%
C000297	CBA Millaa Millaa Falls Improvement Plan	Achievable	95	-	-	17,457	No YTD Budget	
C000301	Hitchconole Road Landslip Remediation	Achievable	90	-	-	17,971	No YTD Budget	
C000353	Brooks Road - Widening & Seal 0.7-2.1km	Complete	100	-	-	2,447	No YTD Budget	
C000354	RDS Ootann Road - Widen & Seal Stage 2	At Risk	30	4,000,000	70,000	33,564		48%
C000355	RDS Junction Road - Widen & Seal	Achievable	5	-	-	675	No YTD Budget	
C000359	ROADS Beantree-Albrecht Intersection Upg	Complete	100	-	-	2,737	No YTD Budget	
C000394	Storage Hardware - Buy Out	Complete	100	0	0	0	No YTD Budget	
C000431	CEM Cemetery Plans All TRC Cem 2023/24	Action Required	0	25,000	25,000	597		2%
C000443	PCT Herberton Precinct - Battery Park	Complete	100	0	0	11,070	No YTD Budget	
C000455	Moomin Rd Floodway Upgrade	At Risk	5	-	-	973	No YTD Budget	
C000460	Barron River Bridge approach Hemmings Ln	Not Applicable	10	95,000	50,000	3,967		8%
C000506	Tinaburra/Yungaburra Sewerage Upgrades	Achievable	80	-	-	10,652	No YTD Budget	
C000507	Malanda/Davies Rd Water Scheme Integrati	Achievable	100	-	-	109,003	No YTD Budget	
C000523	LRCI Seal Mooma Road, Upper Barron	Achievable	90	-	-	363,924	No YTD Budget	
C000525	Ravenshoe - Railing in front of post off	Complete	95	-	-	48	No YTD Budget	
C000527	Jack May Park - Picnic/BBQ Shelters	Complete	100	-	-	-	No YTD Budget	
C000528	Lights upgrade Ravenshoe Football Ground	Achievable	95	-		2,441	No YTD Budget	
C000529	Ravenshoe Netball Courts Shelter	Achievable	70	-	-	15,890	No YTD Budget	
C000530	Plant and Fleet Renewals -2022/23	Complete	100	-	-	553,876	No YTD Budget	
C000533	SYS Info Tech Hardware Replacements	Complete	100	100,000	60,000	53,039		88%
C000536	Minor culvert renewal program	Complete	100	-	-	- 1,046	No YTD Budget	
C000537	Design - Future Road Upgrades	Not Applicable	0	-	-	1,390	No YTD Budget	
C000539	RDS Asphalt overlay program	Achievable	0	-	-	- 9,172	No YTD Budget	
C000541	Gravel resheeting program 2022/23	Action Required	100	-	-	233	No YTD Budget	
C000542	RDS Road pavement rehabilitation 2022/23	Achievable	45	-	-	7,808	No YTD Budget	
C000543	CBD Electrical Switchboard Renew 2023/24	At Risk	40	195,000	195,000	36,393		19%
C000556	Building and Facilities Security Review	At Risk	30	-	-	760	No YTD Budget	
C000560	PCT Tolga playground Lawson street BBQ	At Risk	75	-	-	70,834	No YTD Budget	
C000562	Merrilands Hall - Floor and Roof Renewal	At Risk	95	-	-	72,882	No YTD Budget	
C000565	Atherton Pool 50 m new Filtration shed	Not Applicable	0	-	-	26,222	No YTD Budget	
C000568	WAS Ath Transfer Station Recyc baler	Achievable	100	159,900	117,500	178,452		152%
C000570	WWT Atherton Sewerage Upgr - Growth Drvn	Achievable	36	500,000	12,500	19,738		158%
C000578	Bore level monitors and bulk meters 2023	Achievable	50	-	-	13,465	No YTD Budget	
C000580	Reticulation renewal program 2022/23	Achievable	95	-	-	4,350	No YTD Budget	
C000584	Water service lines replacement 2022/23	Achievable	95	-	-	200	No YTD Budget	
C000586	Water Switchboard replacement program	Achievable	0	-	-	87,547	No YTD Budget	
C000588	Water Valve replacement program	Achievable	95	-	-	2,438	No YTD Budget	

					1		T
C000600	RDS Seal Godfrey Road Kairi	Achievable	90	-	-	4,039	No YTD Budget
C000602	WAS Alcatraz Weighbridge install WTS	Achievable	10	800,000	22,000	470,748	2140%
C000615	WAS Ravenshoe WTS Leachate Upgrade	Achievable	2	100,000	88,000	3,801	4%
C000619	Northern QLD Monsoon 2023 - Project Man	Achievable	20	-	-	56,994	No YTD Budget
C000621	RDS Bitumen Reseal Program 2023/24	Achievable	25	2,400,000	1,400,000	1,034,553	749
C000622	TSM Rocky Creek Interp Signage WW2 Hosp	Achievable	0	10,000	-	-	No YTD Budget
C000623	PFM Plant & Fleet Renewals 2023/24	Achievable	10	2,418,000	-	344,975	No YTD Budget
C000624	RDS Kerb & Channel renew program 2023/24	Achievable	0	200,000	60,000	1,433	2%
C000625	RDS Street Furniture renew prog 2023/24	Achievable	0	25,000	10,000	1,271	139
C000626	RDS Signage Renewal Program 2023/24	Achievable	0	25,500	10,000	322	3%
C000629	RDS Asphalt Overlay program 2023/24	Achievable	0	549,300	300,000	7,163	2%
C000631	SYS Uninterruptable Power Supply	Achievable	0	25,000	-	-	No YTD Budget
C000632	WWW Electrical Switchboard renew 2023/24	Achievable	5	30,000	10,000	1,671	179
C000633	WAS Hook Bin renewal 2023/24	Achievable	0	25,000	-	-	No YTD Budget
C000634	WAT Water Meter Replacement Prog 2023/24	Achievable	40	75,000	31,250	50,504	1629
C000635	SWM Atherton Pool Renewals 2023/24	At Risk	0	50,000	30,000	716	29
C000636	WWW SCADA renewal and upgrade	Achievable	7.5	250,000	20,000	19,806	99%
C000637	CBA Walkamin Community Club Re Stumping	At Risk	0	25,000	25,000	838	3%
C000638	CBA Tinaroo Sailing Club Switchboard	At Risk	0	10,000	10,000	239	2%
C000639	CBA Ravenshoe M.O.W - Roof Replacement	At Risk	0	35,000	10,000	239	2%
C000640	CBA Ravenshoe Kindergarten - Rep Switch	At Risk	0	10,000	10,000	239	2%
C000641	CBA Malanda Showgrounds - 2 x electrical	At Risk	0	40,000	-	1,914	No YTD Budget
C000642	PCT Rationalisation of Street Bins - Upd	Achievable	20	20,000	20,000	17,113	86%
C000643	RDS Library/Gallery Carpark	At Risk	0	170,000	20,000	478	2%
C000644	CBD Atherton Old PO Switchboard 2023/24	At Risk	0	10,000	10,000	239	2%
C000645	CBD Atherton Council Off A1 - Fire panel	At Risk	0	20,000	20,000	478	2%
C000646	WAT Bore level monitors and bulk water	Achievable	0	150,000	62,500	6,834	119
C000647	WAT Retic & service line ren 2023/24	Achievable	35	100,000	41,665	33,218	80%
C000648	WAT Retic water pumps renew 2023/24	Achievable	20	30,000	12,500	8,961	729
C000649	WAT Water reservoirs renewal 2023/24	Achievable	33	200,000	91,500	43,099	479
C000650	WAT Water Strategy Ath concept design	Achievable	30	200,000	51,500	66,851	130%
C000651	WAT Water Strategy Malanda - Interconnec	Achievable	5	4,000,000	231,500	39,347	179
C000652	WAT Water Treat Plant Ageing Inf 2023/24	Achievable	30	75,000	31,250	16,002	51%
C000653	WAT Water Treat Plant filter rep 2023/24	Achievable	60	100,000	75,000	6,365	89
C000654	WAT Water Strategy Yung Water intake	Action Required	5	750,000	260,000	12,218	5%
C000655	RDS Northern Gravel Resheet Prog 2023/24	Achievable	80	1,602,900	1,602,900	1,594,059	99%
C000656	WAT Water Strategy Atherton - NW sector	Achievable	30	55,000	27,500	2,334	8%
C000657	RDS Southern Gravel Resheet Prog 2023/24	Achievable	40	1,510,800	1,510,800	54,004	4%

		1					1	
C000658	RDS WTMA Gravel Resheet Prog 2023/24	Achievable	90	636,300	636,300	657,636		103%
C000659	WWT STP ageing infra replacement 2023/24	Achievable	55	75,000	31,250	26,176		84%
C000660	WWT Sewer Mains CCTV religning 2023/24	Achievable	10	500,000	208,335	4,974		2%
C000661	WWT Sew Retic Upgrade YBURRA 2023/24	Achievable	36	500,000	12,500	2,726		22%
C000662	WWT Retic Sewer Pumps Renewal 2023/24	Achievable	90	30,000	12,500	45,562		364%
C000663	WWT Malanda Sewage Treatment Plant SBR	Achievable	0	150,000	150,000	3,581		2%
C000664	RDS Road pavement rehabilitation 2023/24	Achievable	82	2,601,000	1,100,000	475,508		43%
C000665	PCT Rail Trail Resheeting 2023/24	At Risk	0	25,000	25,000	597		2%
C000666	CBA Millaa Millaa Falls Precinct Upgrade	Achievable	5	550,000	250,000	0		0%
C000667	PCT Herberton Pct - Battery Park 2023/24	Achievable	10	500,000	400,000	-		0%
C000670	PCT Majestic Theatre Fire Alarm	Achievable	0	-	-	36,579	No YTD Budget	
C000383	Walkamin (Gravel roads)	Complete	100	-	-	- 643	No YTD Budget	
C000461	Fig Street Footpath Upgrade, Yungaburra	Achievable	50	-	-	6,500	No YTD Budget	
C000414	Rhoe Wtr Supply Upgr St 2 WQIP Construct	Achievable	0	14,478,400	5,127,100	4,417,752		86%
C000415	Ravenshoe Stage 2 - Bellview & Cassowary	Achievable	100	-	-	-	No YTD Budget	
C000482	WQIP Ravenshoe Stage 2 (Parent Project)	Achievable	22	-	-	-	No YTD Budget	
C000483	WQIP Ravenshoe Ste 2-Design & Procuremen	Complete	100	-	-	3,850	No YTD Budget	
C000484	Ravenshoe Stage 2 - Millstream Estate	Achievable	0	-	-	-	No YTD Budget	
C000485	Ravenshoe Stage 2 - Project Management	Achievable	22	300,000	125,000	128,628		103%
C000617	Ravenshoe Water Sep Portion 1 and 3	Achievable	0	-	-	-	No YTD Budget	